

### Outdoor Lighting 2017 / 2018

### THORN

### Thorn – the performance brand for international volume business

Thorn is a reliable and globally recognised provider of lighting solutions for external and internal lighting with integrated control. The Thorn brand stands for powerful, efficient, reliable and operator-friendly lighting solutions with high quality light. Thorn sells luminaires and lighting solutions worldwide to an extensive group of customers from wholesalers, electrical contractors and specifiers to public and private end users.

Thorn provides lighting solutions in a wide range of application areas such as roads, tunnels, urban areas, offices, industry, education and sport. It is Thorn's goal to surpass the expectations of its customers worldwide and be a reliable, professional and long-term partner for cost-effective lighting solutions.



### Contents



CITY AND PARK LUMINAIRES Alumet Control Direct 18 Avenue D<sup>2</sup> LED 20 Avenue F<sup>2</sup> LED 22 EP 145 LED 24 FleXity 26 Gamma LED 28 Legend 30<sup>°</sup> Plurio LED 32 Urba Deco 34

Alumet Stage

16

E





LED bollard

### CiviTEQ

Small Family of two LED luminaires for efficient, economical and future-oriented street lighting.





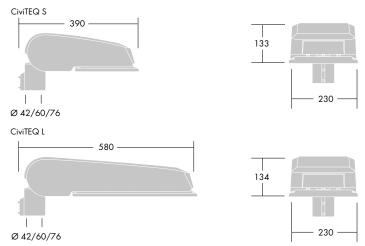


#### Material / Model

- Housing and column-top made from diecast aluminium, powder coated in THORN DARK GREY, structured (similar to DB 703 / AKZO 900)
- Tool-less access to equipment compartment via a stainless steel clip
- Cover made from flat safety glass, clear
- Screws made from stainless steel

#### Accessories

- Anti-glare louvre for house and road side
- Column flange for different column diameters
- Adapter for tilt adjustment up to -45°
- Integration of various sensors and smart lighting components



- Suitable for column-top mounting and side-entry mounting for optional spigot size Ø 76 mm, Ø 60 mm or Ø 42 mm
- Variable tilt adjustment in 5° steps from 0° to +10° with column-top mounting and from -20° to 0° with side-entry mounting
- $\bullet$  Delivery including column flange for optional Ø 76 mm, Ø 60 mm or Ø 42 mm column spigot

## Dyana LED

High-quality family of luminaires in timelessly modern design for enhancing streets, pavements and squares.



#### Technical data

Rated luminous flux:

- Dyana S : 2945–11,490 lm
- Dyana L : 8734–17,000 lm

#### Rated output:

- Dyana S : 28–114 W
- Dyana L : 72–158 W

#### Light colours:

3000 K and 4000 K

#### Service life:

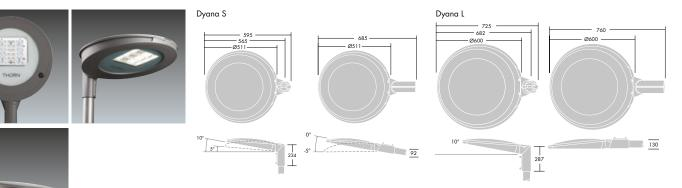
100,000 hours @ Ta 25 °C L90/B10

Light distribution options:

 12 different THORN R-PEC LED light distribution options







#### Material / Model

- Housing and column-top made from diecast aluminium, powder coated in THORN DARK GREY, structured (similar to DB 703 / AKZO 900)
- Tool-less access to the LED and equipment compartment
- Cover made from flat safety glass, clear

#### Accessories

- Adapter for column-top mounting for spigot size Ø 76 mm (Dyana L)
- Reduction piece for side-entry mounting for spigot size Ø 42 mm (Dyana L)
- Integration of various sensors and smart lighting components

#### Installation / Assembly

#### Dyana S

- Suitable for column-top mounting for optional spigot size Ø 76 mm or Ø 60 mm or for side-entry mounting for spigot size Ø 60 mm with an insertion depth of 100 mm
- $\bullet\,$  Tilt angle with column-top mounting adjustable between 0° and +5°
- $\bullet$  Tilt angle with side-entry mounting adjustable between 0° and -5°

#### Dyana L

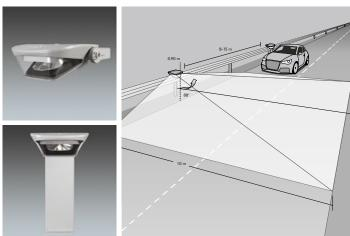
- Suitable for column-top mounting for spigot size Ø 60 mm or for side-entry mounting for spigot size Ø 60 mm with an insertion depth of 100 mm
- Tilt angle with column-top mounting of +10°
- Tilt angle with side-entry mounting of 0°

### Orus LED

Innovative street light for low installation heights and optimum glare control, thanks to the patented Flat Beam® technology.





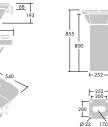


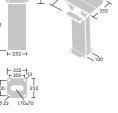
#### Material / Model

- Housing made from diecast aluminium, powder coated in THORN LIGHT GREY, structured (similar to RAL 9006 / AKZO 150)
- Cover made from extremely tough (2 x IK10/40 Joule) and UV stabilised polycarbonate, with special scratch-resistant anti-graffiti special coating
- Reflector with highly reflective aluminium coating
- Vandal-proof stainless steel screws, treated with Ecolubric<sup>®</sup>
- Optional mounting bracket for flexible wall or handrail mounting made from diecast aluminium, powder coated in THORN LIGHT GREY, structured (similar to RAL 9006 / AKZO 150)
- Optional column base for installation as bollard light made from 3 mm thick steel, powder coated in THORN LIGHT GREY, structured (similar to RAL 9006 / AKZO 150)

#### Orus LED with bracket mounting

Orus LED with column base (bollard installation)





Flat Beam<sup>®</sup> Technology



- Orus LED is available for assembly using a mounting bracket or as a bollard light using a steel column base
- For optimum use of the Flat Beam® technology we recommend an installation height of 0.9 m above the road surface and a distance of approx. 1.5 m from the illuminated surface.
- Mounting bracket attached using 2 x M10 screws
- Mounting bracket can be swivelled by 180°
- Column base attached using welded-on flanged plate
- Access to equipment compartment via vandal-proof stainless steel screws
- Cable lead-in for cables with Ø 8 to 13 mm

### R2L2

A versatile, efficient and future-oriented family of luminaires for all urban requirements.

## **Technical data** Rated luminous flux: • R2L2 S: 1700-12,000 lm R2L2 M: 8400–30,000 lm Rated output: ■ R2L2 S: 15–103 W ■ R2L2 M: 63-270 W Light colours: **3000** K and 4000 K Service life: • 100,000 hours @ Ta 25 °C L90/B10 Light distribution options: • 12 different THORN R-PEC LED light distribution options IK08 IP66 🖶 🔲 张 CE THORN





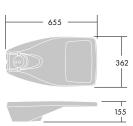
#### Material / Model

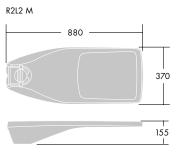
- Complete housing made from diecast aluminium, powder coated in THORN LIGHT GREY, structured (similar to RAL 9006 / AKZO 150)
- Tool-less access to equipment compartment via a stainless steel clip
- Cover made from flat safety glass, clear
- Screws made from stainless steel, treated with Ecolubric<sup>®</sup>

#### Accessories

- Anti-glare louvre for house and road side
- Reduction piece for side-entry mounting for column spigot
  Ø 34-42 mm
- Integration of various sensors and smart lighting components

#### R2L2 S





- Installation takes place using a universal column adapter that is integrated in the housing for column-top mounting for spigot size Ø 60–76 mm or for side-entry mounting for spigot size Ø 48-60 mm
- The column adapter can be swivelled without tools for column-top or side-entry mounting
- Variable tilt setting in 5° steps from 0° to +10° with column-top mounting and from -15° to 0° with side-entry mounting

## Thor

Developed for the requirements of a "Smart City", the Thor LED luminaire already has tomorrow's flexibility and intelligence today.

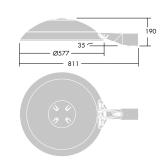






732

Thor – Side-entry



#### Material / Model

- Housing frame, top section and column-top made from diecast aluminium, powder coated in THORN DARK GREY, structured (similar to DB 703 / AKZO 900)
- The top section of the housing is also optionally available in an opal, UV-stabilised version made from polycarbonate (PC).
- Cover made from flat safety glass, clear
- Housing frame and top section also available for installation as an catenary luminaire

#### Accessories

- $\blacksquare$  Adapter for column-top mounting for column spigot Ø 76 mm
- Reduction piece for side-entry mounting for column spigot Ø 3448 mm
- Adapter for different wire pendants
- Integration of various sensors and smart lighting components

- $\,$  Suitable for column-top or side-entry mounting for spigot size  $\,$  Ø 60 mm with an insertion depth of 100 mm  $\,$
- Tilt angle adjustable between 0° and +10° with column-top mounting and between 0° and -15° with side-entry mounting
- Delivery from factory pre-wired with 9 m cable
- Weight: max. 15.2 kg
- Catenary luminaire secured using the provided THORN wire pendants

### Urba

Elegant, powerful family of LED luminaires for special requirements in urban areas.







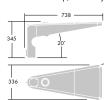
#### Material / Model

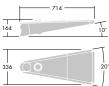
- Housing and column-top made from diecast aluminium, powder coated in THORN BLACK, structured (similar to RAL 9005 / AKZO 200) or in THORN DARK GREY, structured (similar to DB 703 / AKZO 900)
- Tool-less access to equipment compartment
- Cover made from flat safety glass, clear
- Screws made from stainless steel, treated with Ecolubric<sup>®</sup>

#### Accessories

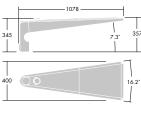
- Prismatic glass for Urba S, provides additional glare control and increases visual comfort
- Integration of various sensors and smart lighting components

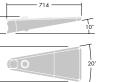
#### Urba S – Post-top/side-entry













- Suitable for column-top mounting for optional spigot size Ø 76 mm or  $\varnothing$  60 mm with an insertion depth of 80 mm
- Alternatively suitable for side-entry mounting for spigot size Ø 60 mm with an insertion depth of 120 mm
- $\bullet\,$  Tilt angle with side-entry mounting adjustable between 0°, -5° and -10°

## Alumet Stage

Intelligent and multi-functional LED light column for square and pavement lighting, accentuation and for the integration of "Smart City" functions.



#### Technical data

Rated luminous flux:

 Alumet Stage: 800–4000 lm (depending on the selected configuration)

#### Rated output:

 Alumet Stage: 17–84 W (depending on the selected configuration)

#### Light colours:

- 3000 K and 5000 K
- Red, green, blue and amber

Service life:

■ 35,000–50,000 hours @ Ta 25 °C L90/B10

Light distribution options:







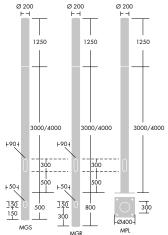


#### Material / Model

- Cover made from clear, UV-stabilised polycarbonate (PC) with special anti-graffiti coating
- Housing made from diecast aluminium, powder coated in THORN LIGHT GREY, structured (similar to RAL 9006 / AKZO 150)
- System column made from aluminium, powder coated in THORN LIGHT GRAY, structured (similar to RAL 9006 / AKZO 150)

#### Accessories

- Decorative glare protection (180° shading) made from aluminium in different laser-cut designs
- Vane louvre for reducing side view
- Glass refractor for LED module for changing the light distribution to an asymmetrically wide beam optic
- Integration of various sensors and smart lighting components



- Alumet Stage poles available in heights of 3.0 m or 4.0 m (other heights on request)
- Posts optionally with flange (MPL) or root mounting (MGR)
- Flanged plate 400 x 400 mm with 300 x 300 mm hole spacing for 18 x 400 mm screws (included in scope of delivery)
- Total height of light column (incl. 1250 mm long luminaire head) is 4.25 m or 5.25 m
- LED control gear elements integrated in luminaire head
- Luminaire head pre-wired in factory with 4.0 m luminaire cable

## **Alumet Control Direct**

New intelligent column, with a clever mix of aesthetics, performance and comfort and for the integration of "Smart City" functions.



THORN

#### Technical data

- Rated luminous flux:
- 2000–4200 lm

Light colours: • 3000 K and 4000 K

Service life:

100,000 hours @ Ta 25 °C / B10L80

#### Optics:

- Revolution symmetric
- Asymmetric
- Asymmetric comfort
- Control systems:
- Dimmable DALI
- Integrated motion detection

#### Options:

- Autonomous power reduction
- Integration of intelligent sensors







### 

#### Material / Model

- Cover: die-cast aluminium, powder coated textured silver grey AKZO 150
- Diffuser : clear UV stabilised PC treated with anti-graffiti varnish
- Column: extruded aluminium, powder coated textured silver grey AKZO 150

#### Accessories

 Decorative 180° aluminium lampshields, square and arabesque, powder coated textured silver grey AKZO 150.
 Other versions available on request


- Column of 3 or 4 m (without the head), Flanged plate 400 x 400 mm
- Including bolts (spacings 300 x 300 mm)
- Total height (with lit part of 1.25 m): 4.25 m or 5.25 m
- Pre-wired head with 4 m cable

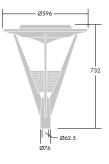
### Avenue D<sup>2</sup> LED

A slim and elegant LED luminaire with prismatic cover for comfortable lighting in inner-city areas.









#### Material / Model

- Housing and struts made from diecast aluminium, powder coated in THORN DARK GREY, structured (similar to DB 703 / AKZO 900)
- Luminaire top made from aluminium
- Cover made from UV-stabilised polycarbonate (PC) with prism structure for glare reduction
- Decorative anti-glare shield available with copper or stainless steel look
- Integrated switch for enabling and disabling the autonomous power reduction
- Screws made from stainless steel

#### Accessories

Adapter for column-top mounting for column spigot Ø 76 mm

- $\bullet\,$  Suitable for column-top mounting for spigot size Ø 60 mm with an insertion depth of 90 mm
- Access to LED and equipment compartment via 4 stainless steel screws in the luminaire top
- Luminaire pre-wired in factory with 4.0 m luminaire cable

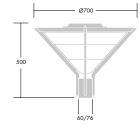
### Avenue F<sup>2</sup> LED

Timelessly elegant column-top luminaire for high-quality city lighting with particular focus on convenience.









#### I / Model

g and struts made from diecast aluminium, powder coated in 1 DARK GREY, structured (similar to DB 703 / AKZO 900) ire top made from aluminium

made from clear, UV-stabilised polycarbonate (PC)

nal prismatic ring for reducing glare

ted switch for enabling and disabling the autonomous

reduction

made from stainless steel

- Suitable for column-top mounting for optional spigot size Ø 60 mm or Ø 76 mm with an insertion depth of 75 mm
- Access to LED and equipment compartment via 3 stainless steel screws in the luminaire top
- Luminaire pre-wired in factory with 4.0 m luminaire cable

### EP 145 LED

Classic luminaire design in historical style with the latest LED technology.







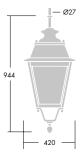




EP145 LED – Post-top







#### Material / Model

- Housing made from stainless steel, powder coated in THORN BLACK, structured (similar to RAL 9005 / AKZO 200) or from copper with anticorrosion coating
- Cover of LED module made from flat safety glass, clear
- Luminaire without inserted diffuser made from PMMA as standard

#### Accessories

- Luminaire diffuser made from PMMA (acrylic) in clear or pearl version
- Adapter for assembly on column spigot Ø 76 mm or Ø 60 mm
- Decorative system column and bracket for EP145 LED
- Cable reel and chain for assembly of the pendant

- Housing available for assembly as column-top or pendant luminaire
- Post top mounting for optional spigot size Ø 76 mm or Ø 60 mm via special adapter or via Ø 27G thread with diecast or system column
- Pendant via special system bracket via Ø 27G thread or via cable reel for chain attachment (as accessory)

# FleXity

Compact, modern and economical LED luminaire for many applications in urban areas.







#### Material / Model

- Complete housing made from diecast aluminium, powder coated in THORN DARK GREY, structured (similar to DB 703 / AKZO 900) or in THORN LIGHT GREY, structured (similar to RAL 9006 / AKZO 150)
- Cover made from UV-stabilised and tough polycarbonate (PC) in clear or opal version

#### Accessories

Integration of various sensors and smart lighting components

- Suitable for column-top mounting for optional spigot size  $\emptyset$  60 mm or  $\emptyset$  76 mm with an insertion depth of 75 mm
- Access to LED and equipment compartment via 4 stainless steel screws
- Luminaire pre-wired in factory with 5.0 m luminaire cable

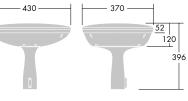
### Gamma LED

A compact and versatile column-top luminaire for many different applications in urban environments.









#### Material / Model

- Complete housing made from diecast aluminium, powder coated in THORN LIGHT GREY, structured (similar to RAL 9006 / AKZO 150) or THORN DARK GREY, structured (similar to DB 703 / AKZO 900)
- Cover made from UV-stabilised and tough polycarbonate (PC) in satin-finish version

#### Accessories

Integration of various sensors and smart lighting components

- Suitable for column-top mounting for optional spigot size  $\emptyset$  60 mm or  $\emptyset$  76 mm with an insertion depth of 75 mm
- Access to LED and equipment compartment via 4 stainless steel screws
- Luminaire pre-wired in factory with 5.0 m luminaire cable

## Legend

Modern interpretation of a traditional luminaire design, with the latest LED technology.



#### Technical data

Rated luminous flux: • Legend: 3500–5000 lm

Rated output: Legend: 58-840 W

Light colours: • 3000 K and 4000 K

Service life:

100,000 hours @ Ta 25 °C L90/B10

Light distribution options:

 12 different THORN R-PEC LED light distribution options



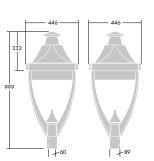




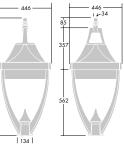
#### Material / Model

- Complete housing made from diecast aluminium, powder coated in THORN DARK GREY, structured (similar to DB 703 / AKZO 900)
- Cover made from flat safety glass, clear
- Optionally available indirect reflector insert for discreet overhead light

Legend – Post-top







- Housing available for assembly as column-top or pendant luminaire
- $\blacksquare$  Suitable for column-top mounting for spigot size Ø 60 mm with an insertion depth of 100 mm
- Pendant via special system bracket via Ø 34G thread

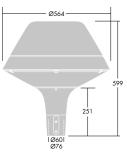
### Plurio LED

Decorative LED luminaire with outstanding light quality for excellent glare and scattered light limitation.









#### Material / Model

- Mast top made from diecast aluminium, powder coated in THORN LIGHT GREY, structured (similar to RAL 9006 / AKZO 150)
- Luminaire top made from aluminium, powder coated in THORN LIGHT GRAY, structured (similar to RAL 9006 / AKZO 150)
- Cover made from UV-stabilised polycarbonate (PC) with prism structure for glare reduction
- Internal reflector in white, highly reflective
- Integrated switch for enabling and disabling the autonomous power reduction
- Screws made from stainless steel

- Suitable for column-top mounting for optional spigot size Ø 60 mm with insertion depth of 75 mm or spigot size Ø 76 mm with an insertion depth of 100 mm
- Access to LED and equipment compartment via 3 stainless steel screws
- Luminaire pre-wired in factory with 4.0 m luminaire cable

## Urba Deco

Versatile family of luminaires with modern design for any requirements in urban areas.

Technical data

Rated luminous flux:

• Urba Deco: 2150–9200 lm

Rated output: Deco: 20–72 W

Light colours: • 3000 K and 4000 K

Service life:

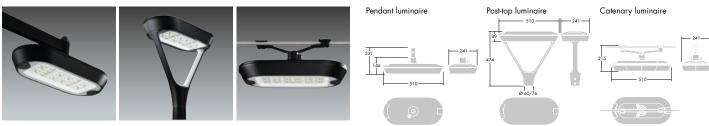
100,000 hours @ Ta 25 °C L90/B10

Light distribution options:

 12 different THORN R-PEC LED light distribution options







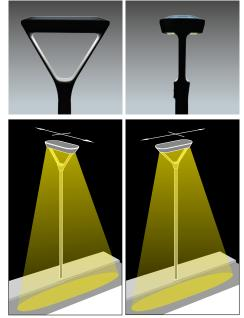
#### Material / Model

- Urba Deco available in three versions for installation as column-top, catenary and pendant luminaire
- Housing and column-top mounting made from diecast aluminium, powder coated in THORN BLACK, structured (similar to DB 9005 / AKZO 200)
- Tool-less access to equipment compartment (overhead cable and pendant luminaire, secured with a single screw)
- Cover made from flat safety glass, clear
- Inner cover of luminaire arms with column-top luminaire made from white, UV-resistant and weather-resistant ASA plastic
- Wire pendant of the catenary cable luminaire made from steel, hot-dip galvanised and power coated in the same colour as the luminaire
- Screws made from stainless steel, treated with Ecolubric<sup>®</sup>

- Post top luminaire suitable for assembly for spigot size Ø 60 mm with insertion depth of 80 mm or spigot size Ø 76 mm with an insertion depth of 100 mm
- Post-top luminaire pre-wired in the factory with 6.0 m cable
- Installation of catenary luminaire via the supplied THORN wire pendant
- THORN wire pendant can be rotated by  $360^{\circ}$  and tilted by  $\pm 15^{\circ}$  on site
- $\bullet$  Pendant luminaire suitable for installation using a special system bracket with Ø 34G thread



Variant "T"



Select variant "T" to install the Urba Deco at right angles to the street, or the "L" variant to install the Urba Deco parallel to the road.

#### Accessories

- Prismatic glass for additional glare control and to increase viewing comfort
- Inner cover of luminaire arms available in black with column-top luminaire (light emission 0 %)
- Wall and column bracket in different versions for column-top and pendant luminaires
- Loop-through-wiring for catenary and pendant luminaires
- Integration of various sensors and smart lighting
- components



# Thor LED bollard

Elegant bollard luminaire in different designs with intelligent control options.





#### Material / Model

- Complete housing made from diecast aluminium, powder coated in THORN DARK GREY, structured (similar to DB 703 / AKZO 900)
- Available in housing variants Wide ("W") and Slim ("S")
- Cover made from extremely tough (up to 2 x IK10/40 Joules with variant "W") and UV-stabilised polycarbonate

#### Installation / Assembly

- Variant "W" suitable for flange mounting with 4 x anchor bolts M14, hole spacing 200 mm
- Variant "S" suitable for flange mounting with 4 x anchor bolts M14 and hole spacing of 150 mm or for root mounting
- Top section of luminaire pre-wired in the factory and secured to luminaire housing with vandal-proof screws

#### Accessories

- Decorative LED continuous row in red, green or blue (can be selected on site using an integrated rotary switch)
- Presence detection via an integrated HF sensor with optional radio control with master and slave function (networking of up to 6 Thor LED bollards)

#### Technical data

Rated luminous flux:

• Thor LED bollard: 570–1200 lm

Rated output:

- Thor LED bollard: 11–13 W
- Light colours:
- 3000 K and 4000 K
- Optional LED strip, adjustable in red, green or blue

Service life:

100,000 hours @ Ta 25 °C L90/B10

Light distribution options:

IK10 IP66

- Symmetrical light distribution
- Asymmetrical light distribution


(<u></u>

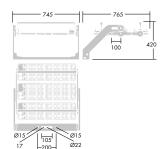
## Altis Area

High-performance LED floodlight for illuminating large areas.









#### Material / Model

- Housing, frame and mounting bracket made from diecast aluminium, powder coated in THORN DARK GREY, structured (similar to DB 703 / AKZO 900)
- Cover made from flat safety glass, clear
- Screws made from stainless steel

#### Installation / Assembly

- $\,$  Suitable for direct attachment via the mounting bracket through a hole with Ø 22 mm and/or two drill holes with Ø 15 mm
- LED modules are pre-wired in the factory 1.0 m cable (with plug)
- The electrical connection is made directly via a multi-wire cable to the ballast.
- Ballast available with degree of protection IP21 for assembly in the column or a switch cabinet and with degree of protection IP65 for fitting to the luminaire housing or externally to the column.
- LED modules can be swivelled separately on site for optimised light distribution and uniformity
- Weight: max. 28.0 kg

#### Technical data

- Rated luminous flux:
- Up to120,000 lm

Light colours:

• 4000 K with CRI >70

Service life: • 100,000 hours @ Ta 25 °C L80/B10

Light distribution options:

4 asymmetrical LED light distribution options



38

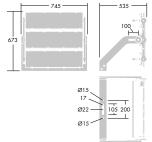
www.thornlighting.com/ALTA

# Altis Sport

### LED floodlight for illuminating sports facilities









#### Material / Model

- Housing, frame and mounting bracket made from diecast aluminium, powder coated in THORN DARK GREY, structured (similar to DB 703 / AKZO 900)
- Cover made from flat safety glass, clear
- Prepared for integration in DMX and DALI control systems
- TLCI (Television Lighting Consistency Index) of 94
- Screws made from stainless steel

#### Installation / Assembly

- Suitable for direct attachment via the mounting bracket through a hole with Ø 22 mm and/or two drill holes with Ø 15 mm
- LED modules are pre-wired in the factory 1.0 m cable (with plug)
- The electrical connection is made directly via a multi-wire cable to the ballast
- Ballast available with degree of protection IP21 for assembly in the column or a switch cabinet and with degree of protection IP65 for fitting to the luminaire housing or externally to the column
- LED modules can be swivelled separately on site for optimised light distribution and uniformity
- Weight: max. 28.0 kg

#### Accessories

Aiming device for exact alignment of the LED modules

#### Technical data

- Rated luminous flux:
- Up to 140,000 lm

Light colours:

- 4000 K with CRI >70
- 5700 K with CRI >90 (TLCI 94)

#### Service life: • 40,000 hours @ Ta 25 °C L80/B10

Light distribution options:

 5 different LED light distribution options for lighting sports facilities



THORN

## Areaflood Pro

High-quality family of floodlights with top class optical performance and highly-efficient LED technology



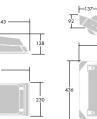




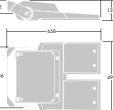
#### Areaflood Pro – S

#### Areaflood Pro – M

#### Areaflood Pro – L







#### Material / Model

- Complete housing made from diecast aluminium, powder coated in THORN LIGHT GREY (similar to RAL 9006)
- Cover made from flat safety glass, clear
- Screws made from stainless steel


#### Accessories

- Adapter for column mounting for spigot size Ø 76 mm or Ø 60 mm
- special coating for swimming pools or salt water atmospheres
- Integration of various sensors and smart lighting components

- Suitable for direct attachment via the mounting bracket through a Drill hole with Ø 22 mm and/or two drill holes with Ø 12 mm (with design "S") or Ø 15 mm (with design "M" & "L")
- Mounting bracket can be swivelled 10° steps by ± 250° for ceiling or wall mounting

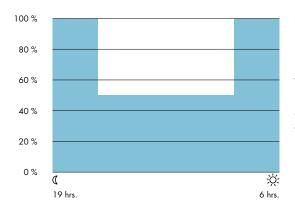
## Control options

By using intelligent ballast, we can provide a multitude of different dimming and control options, whereby the light can be controlled in accordance with requirements, individually and precisely in order to save energy and improve the CO<sub>2</sub> balance.



#### ALO – Adjustable Light Output

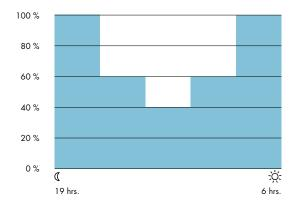
This function can be used to set the rated luminous flux of the luminaire to exactly the value that is needed. Of course, additional energy can be saved from this value by using other dimming options such as BPS or LRT. The programming can be carried out in the factory if required or on site using a programming device.



#### LRT – Light Reduction Twin-Phase

LRT, which is also known as half-night switching or step switching, is used in installations in which a special control line (switched phase) is available in addition to the power line.

The electronic ballast detects the switching off of this control phase and reduces the light output of the luminaire to a programmed value (usually 50 % of the light current). The starting and reduction values of the luminaire can be set individually using the ALO function.



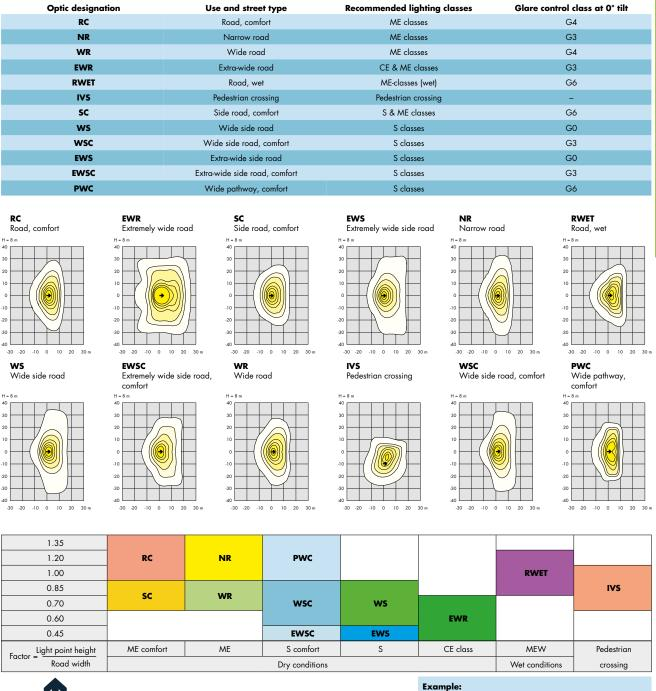
#### BP – autonomous light reduction (Bi-Power)

The BP (Bi-Power) function is often referred to as astro-dimming. This function does not require any external controller wiring in the network for operation, which means that bi-power is suitable for any kind of new building or modernisation. With bi-power the ballast of the luminaire executed a pre-set dimming profile, which has already been programmed into the luminaire in the factory. The electronics creates an artificial "midnight" using the on and off switching times for the previous nights using a time recording facility integrated in the ballast. From this midnight, the luminaire reduces the power autonomously using the programmed dimming profile (as standard over 8 hours to 50 % output - 3 hours before and 5 hours after the calculated "midnight"). If required, this dimming profile can be adapted in the times and outputs.

## THORN R-PEC®

LED light distribution options for the highest efficiency

The THORN R-PEC® LED light distribution options are based on a multi-layer lens system and provide adequate light distribution options for any requirements in street and outdoor lighting.



Divide light point height by area to be illuminated to obtain a rough pre-selection of the THORN R-PEC LED optic with the result! Example: Lighting class: ME 4b Light point height: 10.0 m Road width: 8.5 m

Pavement width: 2.0 m respectively

Calculation: 10 / 12.5 = 0.8 Recommendation: R-PEC optic SC or WR

THORN

# Configuration instructions

np	ole of a THO	RN ite	m desi	gnatior	1								
	L	48 L	35	740	NR	LRT	CL2	CLO	M76	D8M	ANT		
								ADC ALO CLO	MTP76 Automat Fixed set Constant	DXXM Post flan Post flan Side-entr Post top Post top ic power i ting to inc t light outp	6 m pre-c 8 m pre-c 10 m pre-c XX m pre- ge for colu ge for colu ge for colu ge for colu y mounting mounting f mounting f nterruption lividual lig	abled cabled	
								PN PM	Nema h With inte	older egrated m	ni-cell		
							CL1	Protecti	on class I				
						BP	CL2 Autono		on class II wer reduc		8 hours to	50 % light output (programmed)	
						LRT RF HFX	Autono Autono Power Radio o Control	mous po mous po reductior control	wer reduc wer reduc	tion over tion over of light ou	8 hours to X hours to	50 % light output (can be disabled using a terminal) 50 % light output (can be disabled using a switch) XX % light output (programmed in factory) 80 V control phase	
					NR WR	Narrow r Wide roc							
					RC	Road, co	mfort						
					EWR RWET	Extremely Road, we	et						
							sdestrian crossing de road, comfort						
					WS WSC	Wide sid Wide sid	e road						
					EWS	Extremely	v wide si	de road					
					EWSC PWC	Extremely Wide pa			comfort				
						Above-me Above-me							
					A/S4 A/S5					)° beam a )° beam a			
					A/S6	Asymmet	ric light o	distributio	on with 60	)° beam a	0		
					R/S NST	Symmetri Narrow-b			on al street c	ptics			
				730	<b>WST</b> 3000 K	Wide-bea CRI>70	am, asyn	nmetrical	street opt	ics			
				740	4000 K	CRI>70							
				757 957	5700 K	CRI>70 CRI>90							
			25	250 m		ndividual li	ght colou	ur & colo	ur renderi	ng index			
			35 50	350 m 500 m									
			70	700 m	A								
			90 105	900 m 1050									
		11	1 LED	XX – p	reset to XX	( mA in the	e factory						
		10 L	10 LEI										
		12 L 18 L	12 LEI 18 LEI	Ds									
		24 L 36 L	24 LEI 36 LEI										
		48 L	48 LEI	Ds									
			60 LEI 72 LEI	Ds									
		84 L 96 L	84 LEI 96 LEI									Note concerning configuration instructions:	
		108 L	108 LI	Ds								This guideline should give you a brief overview of the	
			120 LI 132 LI									configuration options of the THORN ED luminaires. You can configure your desired product from the options	
			144 LI 264 LI									and versions which are listed.	
		396 L	396 L									However, please note that not all of the variants listed her	
- 1	s M	Small d Mediur		ı								are available as standard and cannot be combined with luminaire. Please contact your THORN contact partner if y	
			lesign									have any further questions about your own configuration.	



#### **Great Britain**

United Kingdom ZG Lighting (UK) Limited Durhamgate, Spennymoor, County Durham, DL16 6HL T+44 1388 42 00 42 F+44 1388 42 01 56 lightcentreuk@zumtobelgroup.com www.thornlighting.co.uk

Sales support

T+44 844 855 4810 F+44 844 855 4811

Quotations

T+44 191 301 3036 uk.quotations@zumtobelgroup.com

TCS (After Sales) T+44 191 301 3939 tcs.uk@zumtobelgroup.com

#### **Technical support**

T+44 844 855 4812 F+44 191 301 3107 technical@zumtobelgroup.com

#### **Spare Parts**

T+44 191 301 3131 F+44 191 301 3038 spares@zumtobelgroup.com

#### Literature requests

Brochures on specific products/ranges lightcentreuk@zumtobelgroup.com

facebook.com/ThornLighting

🎔 @thornlighting

in linkedin.com/company/thorn-lighting

youtube.com/thornlightingpeople



**5 Year Warranty** As a globally leading luminaire

nanufacturer, Thorn Lighting provides a five-year warranty for its complete product range within all European Countries.

www.thornlighting.com/warranty

#### Ireland

Thorn Lighting (Ireland) Limited Century House Harolds Cross Road, Dublin 6W Ireland T +353 0 1 4922 877 F +353 0 1 4922 724 info.ie@zumtobelgroup.com www.thornlighting.ie

#### Nordic

#### Norway

ZG Lighting Norway AS Bygdøy allé 4, 0257 Oslo T+47 22 54 72 00 info.no@zumtobelgroup.com www.thornlighting.no

#### Sweden

ZG Lighting Nordic AB Hyllie Boulevard 10b 215 32 Malmö T+46 40 649 20 00 F+46 418 265 74 info.se@zumtobelgroup.com www.thornlighting.se

#### Denmark

Thorn Lighting A/S Stamholmen 155, 5. sal, 2650 Hvidovre T+45 76 96 36 00 kundeservice.dk@zumtobelgroup.com www.thornlighting.dk



Thorn Lighting is constantly developing and improving its products. All descriptions, illustrations, drawings and specifications in this publication present only general particulars and shall not form part of any contract. The right is reserved to change specifications without prior notification or public announcement. All goods supplied by the company are supplied subject to the company's General Conditions of Sale, a copy of which is available on request. All measurements are in millimetres and weights in kilograms unless otherwise stated.

Publication Nr. 96644274, Publication Date: 09/17



www.thornlighting.com