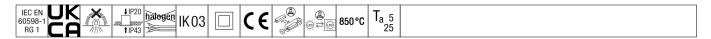
Cetus3



92943874 CETUS3 L 1000-840 HF E3D RWH




Cetus3

A low height, recessed LED downlight. Suitable for ceiling cut-outs Ø190-230 mm for easy refurbishments or fast initial installations. Remote, pluggable, Fixed output LED driver with 3 hour, Self/DALI Addressable test, emergency lighting circuit. Body: die-cast aluminium for thermal management. Diffuser: polycarbonate, smooth reflector in white finish with wide beam. Reflector and trim: high quality, highly reflective polycarbonate. Class II electrical (this product is not earthed), IP43 IP20. Spring clips suitable for ceiling thicknesses from 1 to 35 mm. Complete with 4000K LED

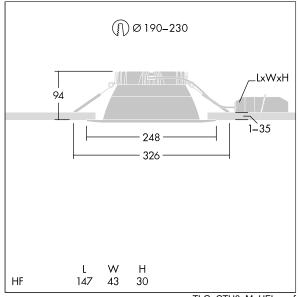
For installation in concrete ceilings please contact sales

Dimensions: Ø248 x 100 mm Luminaire input power: 7.7 W Luminaire luminous flux: 1140 lm Luminaire efficacy: 148 lm/W

Weight: 1.19 kg



TLG CTU3 F L LED RWH Persp.jpg



TLG CTU3 M HFL.wmf

This product contains a light source of energy efficiency class C.

All values marked with an * are rated values. Thorn uses tried and tested components from leading suppliers, however there may be isolated instances of technology-related failures of individual LEDs during the rated product lifetime. International standards set the tolerance in initial flux and connected load at ±10%. Unless stated otherwise, the values apply to an ambient temperature of 25°C.

Cetus3 92943874 CETUS3 L 1000-840 HF E3D RWH

