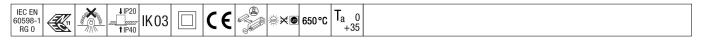
## **Omega Pro 2**



## 92921166 OP2 4400-840 CKIT+ MPT E3 Q600

+ ANT: open area emergency optic



## Omega Pro 2


A recessed/surface/suspended, edge-lit LED luminaire. LED driver, DALI-2 dimmable with 3 hour, manual test, emergency lighting circuit. Class II electrical (this product is not earthed), IP40\_IP20, Impact strength: IK03. Body: steel sheet, finished white (close to RAL9016). Diffuser: UV-stabilised polycarbonate microprismatic optic for maximised spacing with central control pod hole. Electrical connection via 7 pole piano key terminals, loop-in/loop-out possible. Complete with 4000K LED, Colour Rendering Index min.: 80

Dimensions: 597 x 597 x 57 mm Luminaire input power: 35 W Luminaire luminous flux: 4450 lm Luminaire efficacy: 127 lm/W

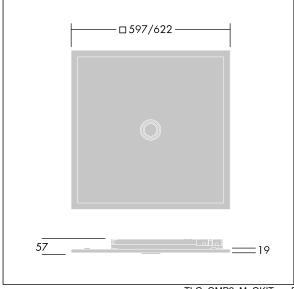
Weight: 5.91 kg Equipped with:

Optics polycarbonate lens for anti-panic emergency

lighting.



TLG\_OMP2\_F\_QMPTKIT\_PDB.jpg



TLG\_OMP2\_M\_QKIT.wmf

All values marked with an \* are rated values. Thorn uses tried and tested components from leading suppliers, however there may be isolated instances of technology-related failures of individual LEDs during the rated product lifetime. International standards set the tolerance in initial flux and connected load at ±10%. Unless stated otherwise, the values apply to an ambient temperature of 25°C.

## Omega Pro 2



92921166 OP2 4400-840 CKIT+ MPT E3 Q600

+ ANT: open area emergency optic